# SCEPTREPLUS

# **Final Trial Report**

Trial code:	SP 51. 2019	
Title:	AHDB SCEPTREplus asparagus herbicide screens (inter-row)	
Сгор	Asparagus	
Target	General broadleaf weeds and grasses, 3WEEDT	
Lead researcher:	Angela Huckle	
Organisation:	RSK ADAS Ltd	
Period:	03/2019 – 12/2019	
Report date:	31 <sup>st</sup> December 2020	
Report author:	Sonia Newman and Angela Huckle	
ORETO Number: (certificate should be attached)	409	

I the undersigned, hereby declare that the work was performed according to the procedures herein described and that this report is an accurate and faithful record of the results obtained

 1 January 2021
 A.Huckle

 Date
 Authors signature

# **Trial Summary**

#### Introduction

Weed control in asparagus represents a significant concern for all growers, with an estimated reduction of income to the grower of up to £32,000/ha for every year of production lost if a plantation becomes overgrown with weeds and has to be 'grubbed out' early. In less extreme cases, weed competition can still significantly reduce yield as there are gaps in current control measures. Due to the restricted range of available herbicides and short windows for their application, weeds are becoming a key concern for growers of these crops.

Asparagus is a perennial stem vegetable crop with a long season of growth (up to 8 months). Therefore, through these months (March to October), opportunities for herbicide applications are limited due to harvest restrictions, or the presence of foliage sensitive to approved products. An additional problem is competition from later germinating annuals, such as black nightshade (*Solanum nigrum*) and small nettle (*Urtica urens*). Often, these only emerge after the crop itself has emerged and are challenging to control as it is difficult to apply many contact herbicides safely at this point. The loss of linuron (June 2018) leaves a gap in options for control of black nightshade in particular. Subsequently, weed can build up through the season; and to maintain effective control, new herbicide options with longevity and crop safe application methods are required. Inter-row applications are an approach which can be used to control weeds, but with glyphosate's authorisation under the spotlight, alternatives are required.

The objective of this trial was to identify crop-safe and effective herbicides for inter-row application for postharvest weed control in asparagus crops, aiming to expand the options available to growers.

#### Methods

The trial was sited in a ten year old asparagus (Guelph Millennium) crop in Bodicote, Oxfordshire. All treatments were applied on  $2^{nd}$  August 2019 after final harvest of the crop and when fern was present but not expanded – therefore it would still be accessible by a high-clearance sprayer or tractor to make the applications without excessive damage to the ferns. Four treatments – those which included Finalsan and AHDB 9838 were repeated on  $23^{rd}$  August 2019. All treatments were applied with 0.5 m hand lance applying the sprays up to the stem bases of the asparagus but not into the stem bases, using a precision knapsack sprayer at 200 L/ha water volume. A randomised block design was used for the trial layout, with four replicates of 14 treatments, including two untreated controls. There were 56 plots in total, each measuring 3.5 m x 5 m.

The plots were assessed on five occasions (see 'Assessment details'), focussing on weed cover and species present, and crop and weed phytotoxicity (i.e. treatment safety). Assessments were carried out approximately one, two, four and six weeks after treatments were applied.

#### Results

Phytotoxic effects were observed from selected treatments at one and two weeks after treatment application. The damage was most severe from AHDB 9897 at one week after application causing a severe scorch and brown spotting on the stems as well as killing any fern which was lying in the wheeling under the path of the spray. The scorch on the stems persisted until the final assessment six weeks after application (**Table 1**). However, despite the scorch the ferns continued to develop and no loss in vigour was observed. Finalsan at 17 L/ha + Shark 0.3 L/ha and AHDB 9840 also caused minor phytotoxic damage producing a scar or bleach at the stem base of the asparagus, but it was not severe in these treatments and remained below an acceptable level throughout the assessment period.

The commercial standard – Roundup Biactive 5 L/ha also caused a small kink at the stem base in a small percentage of ferns per plot in the first week after application. This is expected and is observed when used in a commercial situation. In all cases the effects were transient, and with the exception of plots treated with AHDB 9897, by four weeks after treatment the damage was no longer visible in the crop.

**Table 1.** Mean crop phytotoxicity scores at one, two and four weeks after the first inter-row treatment application in asparagus. Scores  $\leq 2$  deemed acceptable damage, those above 2 are highlighted in **bold**.

		Mean crop dama	ge scores (0-10)	
Treatment	+ 1 weeks	+ 2 weeks	+ 4 weeks	+ 6 weeks
	9 August	16 August	30 August	13 September
Untreated control (UTC)	0.00	0.25	0.00	0.00
Roundup Biactive 5 L/ha	1.00*	0.00	0.00	0.00
Finalsan 34 L/ha	0.00	0.00	0.00	0.00
Finalsan 17 L/ha	0.25	0.25	0.00	0.00
Finalsan 17 L/ha +	0.00	0.00	0.00	0.00
Activator 90 0.2 L/ha				
Shark 0.3 L/ha	0.75	0.50	0.00	0.00
Finalsan 17 L/ha +	1.25*	0.75	0.00	0.00
Shark 0.3 L/ha				
AHDB 9839	0.00	0.00	0.00	0.00
AHDB 9897	3.75*	2.00*	2.00*	2.00*
AHDB 9840	1.25*	1.00*	0.00	0.00
Sencorex 0.25 L/ha +	0.25	0.25	0.00	0.00
Buctril 0.5 L/ha				
AHDB9976	0.00	0.00	0.00	0.00
AHDB9838	0.00	0.00	0.00	0.00
p-value	<0.001	<0.001	*	*
d.f.	12	12	12	12
L.S.D.	0.833	0.657	*	*

\* significantly different to untreated control.

The majority of the treatments tested appeared to be crop safe, with the exception of AHDB 9897. This product caused substantial scorch and scarring to the fern stems which remained at the end of the trial assessment period in September, and although the effects were transitory and vigour was unaffected in this trial, the damage could leave the stems open to infection by disease. The highest rate of the product was used and it would be useful to investigate if a lower rate of use would give similar efficacy with lower damage.

In the trial area, the most common weed species present in all plots were sowthistle, groundsel, fat hen and creeping thistle. At the two week assessment after treatment application, Shark 0.3 L/ha, AHDB 9897, Roundup Biactive 5 L/ha, Finalsan at 34 L/ha, Finalsan 17 L/ha + Shark 0.3 L/ha, AHDB 9840 and Sencorex 0.25 L/ha in a tank mix with Buctril 0.5 L/ha had all killed a significant percentage of the weeds in the plots compared to the untreated control (**Table 2**). Shark and AHDB 9897 were the most effective treatments at this point, however, by the end of the trial (six weeks after application) the level of weeds had built back up in the Shark treated plots and it was no longer maintaining a significant weed reduction.

**Table 2.** Mean percentage of weeds killed at two weeks after inter-row treatment application.

Treatment	Mean percentage weeds killed (%)
Treatment	+ 2 weeks
UTC	0.00
Roundup Biactive 5 L/ha	45.0*
Finalsan 34 L/ha	40.0*
Finalsan 17 L/ha	15.0
Finalsan 17 L/ha + Activator 90 0.2 L/ha	5.0
Shark 0.3 L/ha	78.8*
Finalsan 17 L/ha + Shark 0.3 L/ha	50.0*
AHDB 9839	27.5
AHDB 9897	67.5*
AHDB 9840	43.8*
Sencorex 0.25 L/ha + Buctril 0.5 L/ha	48.8*
AHDB9976	37.5
AHDB9838	17.5
p-value	0.002
d.f.	12
L.S.D.	34.40

\* significantly different to untreated control.

By the four week assessment no phytotoxic effects were noted in any of the treatments, with the exception of AHDB 9897. By the conclusion of the trial, six weeks after the first treatment application, five of the treatments offered a statistically significant reduction in percentage weed cover compared to the untreated control, with no concerning crop damage symptoms (**Table 1** and **3**). These were Finalsan 34 L/ha, AHDB 9840, AHDB 9976, Sencorex 0.25 L/ha in a tank mix with Buctril 0.5 L/ha, and the commercial standard Roundup Biactive 5 L/ha. All reducing weed present by at least 53% compared to the untreated control.

 Table 3. Mean percentage weed cover at four and six weeks after inter-row treatment application.

Treatment	Mean percentag	je weed cover (%)
Treatment	+ 4 weeks	+ 6 weeks
UTC	32.5	40.0
Roundup Biactive 5 L/ha	14.3	18.5*
Finalsan 34 L/ha	16.8	15.5*
Finalsan 17 L/ha	31.8	40.0
Finalsan 17 L/ha +	28.2	26.8
Activator 90 0.2 L/ha		
Shark 0.3 L/ha	22.5	32.5
Finalsan 17 L/ha +	25.5	27.0
Shark 0.3 L/ha		
AHDB 9839	48.8	42.5
AHDB 9897	25.8	21.5*
AHDB 9840	8.5*	9.5*
Sencorex 0.25 L/ha +	6.2*	8.5*
Buctril 0.5 L/ha		
AHDB9976	21.2	16.2*
AHDB9838	26.2	31.2
p-value	0.040	0.001
d.f.	12	12
L.S.D.	19.47	15.96

Finalsan 34 L/ha when applied twice, AHDB 9840, AHDB 9976 and Sencorex 0.5 L/ha in a tank mix with Buctril 0.5 L/ha all performed well throughout the duration of the trial. All these treatments performed better than the current standard Roundup, although not giving significantly greater control.

Sencorex 0.25 L/ha + Buctril 0.5 L/ha and Finalsan 34 L/ha are already authorised for use in asparagus and reduced weed levels by 78% and 61% respectively and could be integrated into current weed control progammes to improve efficacy. AHDB 9840 and AHDB 9976 are not currently approved on asparagus, and these reduced weed levels by 76% and 59% respectively, and therefore EAMUs for these products would be useful to improve weed control. In addition, AHDB 9976 would bring greater suppression of field bindweed which is a key gap in weed control for asparagus growers, and AHDB 9840 would bring greater control of creeping thistle, fumitory and composite weeds.

# Conclusions

- Finalsan 34 L/ha (when applied twice), and Sencorex 0.25 L/ha + Buctril 0.5 L/ha currently have authorisation for asparagus and could be included immediately in weed control programmes to improve efficacy.
- AHDB 9840 and AHDB 9976 are promising products for weed control in asparagus. They were shown in this trial to be safe and effective as inter-row herbicide treatments.
  - EAMU authorisations for inter-row use by growers would help improve weed control in asparagus crops.

## Take home message:

EAMU authorisations for inter-row use of AHDB 9840 and AHDB 9976 should be applied for, to expand the range of actives available to asparagus growers. This would improve weed control and reduce the risk of resistance development.

# **Objectives**

To compare a number of novel inter-row contact herbicides to the commercial standard (Roundup Biactive) for selectivity (crop safety) and efficacy in asparagus at a postharvest timing once ferns had expanded.

# **Trial conduct**

UK regulatory guidelines were followed but EPPO guidelines took precedence. The following EPPO guidelines were followed:

Relevant EPPO	Relevant EPPO guideline(s)			
PP1/135(4)	Phytotoxicity assessment	None		
PP1/152(4)	Guidelines on design and analysis of efficacy None None			
PP1/225 (2)	Minimum effective dose None			
PP1/181 (4)	nduct and reporting of efficacy evaluation trials luding good experimental practice			
PP 1/214(3)	Principles of acceptable efficacy	None		
PP 1/224(2)	Principles of efficacy evaluation for minor uses None			
PP1/290 (1)	Weeds in asparagus	None		

There were no deviations from EPPO guidance.

# **Test site**

Item	Details
Location address	Wykham Park Farm
	Wykham Ln,
	Banbury
	OX16 9UP
Crop	Asparagus
Cultivar	Guelph Millennium
Soil or substrate	Sandy clay loam
type	
Agronomic practice	Modified – no herbicides applied pre- or post-harvest
Prior history of site	Asparagus for previous 10 years

# Trial design

Item	Details
Trial design:	Randomised – split plot
Number of replicates:	4
Row spacing:	0.5
Plot size: (w x l)	3.5 m x 5 m
Plot size: (m <sup>2</sup> )	17.5 m <sup>2</sup>
Number of plants per plot:	96 crowns

# Treatment details

AHDB Code	Active substance	Product name/ manufacturers code	Formulation batch number	Content of active substance in product	Formulation type	Adjuvant
Untreated	-	-	-	-	-	-
Roundup Biactive	glyphosate	Roundup Biactive	AJF072410A	360 g/L	Soluble concentrate	-
Sencorex Flow	metribuzin	Sencorex Flow	EM4H005971	600 g/L	Suspension concentrate	-
Buctril	bromoxynil	Buctril	NT57GX7887	225 g/L	Emulsifiable concentrate	-
Finalsan	pelargonic acid	Finalsan	11900432	186.7 g/L	Emulsifiable concentrate	-
Activator 90	Alcohol ethoxylates + natural fatty acids	Activator 90	N/K	750 g/kg + 150 g/kg	Emulsifiable concentrate	~
Shark	carfentrazone- ethyl	Shark	185536	60g/L	Micro- emulsion	-
AHDB 9839	N/D	N/D	N/D	N/D	N/D	-
AHDB 9897	N/D	N/D	N/D	N/D	N/D	-
AHDB 9840	N/D	N/D	N/D	N/D	N/D	-
AHDB 9976	N/D	N/D	N/D	N/D	N/D	-
AHDB 9838	N/D	N/D	N/D	N/D	N/D	-

# Application schedule

Treatment number	Treatment: product name or AHDB code	Rate of active substance (ml or g_a.s./ha)	Rate of product (I or kg/ha)	Application code
1	UTC	-	-	А
2	UTC	-	-	А
3	Roundup Biactive	1.8 kg/ha	5 L/ha	A
4	Finalsan 34L	6.347 kg/ha	34 L/ha	A,B
5	Finalsan 17L	3.174 kg/ha	17 L/ha	A,B
6	Finalsan 17L + Activator 90	3.174 kg/ha + 150 g/ha + 3 g/ha	17 L/ha + 0.2 L/ha	A,B
7	Shark	18 g/ha	0.3 L/ha	А
8	Finalsan 17L + Shark	3.174 kg/ha + 18 g/ha	17 L/ha + 0.3 L/ha	A
9	AHDB 9839	16.08 kg/ha	67 L/ha	А
10	AHDB 9897	5.3 g/ha	0.2 L/ha	А
11	AHDB 9840	5.0 g/ha + 120 g/ha	1.0 L/ha	A
12	Sencorex + Buctril	120 g/ha + 112.5 g/ha	0.25 L/ha + 0.5 L/ha	A
13	AHDB9976	199 g/ha	0.6 L/ha	A
14	AHDB9838	16.08 kg/ha	67 L/ha	A,B

# Application details

	Application A	Application B
Application date	02/08/2019	23/08/2019
Time of day	11:00	10:00
Crop growth stage (Max, min average BBCH)	Asparagus Fern stage	Asparagus Fern stage
Crop height (cm)	180	180
Crop coverage (%)	60	75
Application Method	Spray	Spray
Application Placement	Soil	Soil
Application equipment	Oxford Precision Sprayer (knapsack)	Oxford Precision Sprayer (knapsack)
Nozzle pressure	2.5 Bar	2.5 Bar
Nozzle type	Flat fan	Flat fan
Nozzle size	02/F110	02/F110
Application water volume/ha	200 L/ha	200 L/ha
Temperature of air - shade (°C)	23.3	18.0
Relative humidity (%)	49.7	42.7
Wind speed range (m/s)	0.3	0.15
Dew presence (Y/N)	N	Ν
Temperature of soil - 2-5 cm (°C)	N/K	N/K
Wetness of soil - 2-5 cm	Dry	Damp
Cloud cover (%)	N/K	85

# Untreated levels of pests/pathogens at application and through the assessment period

Common name	Scientific Name	EPPO Code	Infection level at start of assessment period (Timing A)	Infection level mid- assessment period (Timing A + 4 weeks)	Infection level at end of assessment period (Timing A + 6 weeks)
Broad leaved weeds and grasses	N/A	3WEEDT	25.5 %	32.5 %	40 %

# Assessment details

Evaluation date	Evaluation Timing (DA)*	Crop Growth Stage (BBCH)	Evaluation type (efficacy, phytotox)	Assessment
09/08/2019	7	Fern stage	phytotox	Phytotox on crop and weeds (scale 0-10, 0 = dead)
16/08/2019	14	Fern stage	efficacy, phytotox	Percentage of weed killed (whole plot score) Phytotox on crop and weeds (scale 0-10, 0 = dead)
30/08/2019	28	Fern stage	efficacy, phytotox	Percentage of weed cover (whole plot score) Phytotox (scale 0-10, 10 = dead)
13/09/2019	42	Fern stage	efficacy, phytotox	Percentage of weed cover (whole plot score) Phytotox (scale 0-10, 10 = dead)

\* DA – days after first application

## **Statistical analysis**

This trial was a randomised block design and comprised 14 treatments, including two untreated controls and grower standard treatment. Treatments were replicated four times.

As the distribution of weeds was generally even across the trial and there was no need to transform the data prior to analysis. The % reduction in weeds was calculated from the means using Abbott's formula.

All data were analysed by ANOVA using Genstat (18<sup>th</sup> edition) by Chris Dyer (ADAS).

# Results

## Phytotoxicity

The results of phytotoxicity assessments from four dates are presented in **Table 1** and **Figure 1**. These were scored on a scale from 0 to 10, with 0 being 'no effect', and 10 being 'dead'. Plots scored 2 or less were deemed to have a commercially acceptable level of damage.

Phytotoxicity was recorded using the following scale:

	(% phytotoxicity)
Crop tolerance score	Equivalent to crop damage
0	(no damage) 0%
1	10%
*2	20%
3	30%
4	40%
5	50%
6	60%
7	70%
8	80%
9	90%
10	(complete crop kill) 100%

\* ≤2 = acceptable damage, i.e. damage unlikely to reduce yield, and acceptable to the farmer.

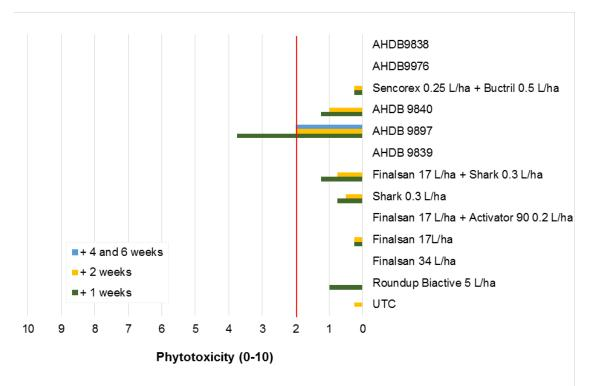
#### Phytotoxicity – asparagus

Phytotoxic effects were observed from selected treatments at one and two weeks after treatment application. The damage was most severe from AHDB 9897 at one week after application causing a severe scorch and brown spotting on the stems as well as killing any fern which was lying in the wheeling under the path of the spray. The scorch on the stems persisted until the final assessment six weeks after application (**Figure 2**). However, despite the scorch the ferns continued to develop and no loss in vigour was observed. Finalsan 17 L/ha + Shark 0.3 L/ha and AHDB 9840 also caused minor phytotoxic damage producing a scar or bleach at the stem base of the asparagus (**Figure 3**), but it was not severe in these treatments and remained below an acceptable level throughout the assessment period. The commercial standard – Roundup Biactive 5 L/ha also caused a small kink at the stem base in a small percentage of ferns per plot in the first week after application. This is expected and is observed when used in a commercial situation. In all cases the effects were only transient, and with the exception of plots treated with AHDB 9897, by four weeks after treatment the damage was no longer visible in the crop.

Table 1. Mean crop phytotoxicity scores at one, two and four weeks after the first inter-row
treatment application in asparagus. Scores ≤2 deemed acceptable damage, those above 2
are highlighted in <b>bold</b> .

	Mean crop damage scores (0-10)			
Treatment	+ 1 weeks	+ 2 weeks	+ 4 weeks	+ 6 weeks
	9 August	16 August	30 August	13 September
UTC	0.00	0.25	0.00	0.00
Roundup Biactive 5 L/ha	1.00*	0.00	0.00	0.00
Finalsan 34 L/ha	0.00	0.00	0.00	0.00
Finalsan 17 L/ha	0.25	0.25	0.00	0.00
Finalsan 17 L/ha +	0.00	0.00	0.00	0.00
Activator 90 0.2 L/ha				
Shark 0.3 L/ha	0.75	0.50	0.00	0.00
Finalsan 17 L/ha +	1.25*	0.75	0.00	0.00
Shark 0.3 L/ha				
AHDB 9839	0.00	0.00	0.00	0.00
AHDB 9897	3.75*	2.00*	2.00*	2.00*
AHDB 9840	1.25*	1.00*	0.00	0.00
Sencorex 0.25 L/ha +	0.25	0.25	0.00	0.00
Buctril 0.5 L/ha				
AHDB9976	0.00	0.00	0.00	0.00
AHDB9838	0.00	0.00	0.00	0.00
p-value	<0.001	<0.001	*	*
d.f.	12	12	12	12
L.S.D.	0.833	0.657	*	*

\* significantly different to untreated control.



**Figure 3.** Mean phytotoxicity (0-10) at one and two weeks after the initial post-harvest treatment application. Scores ≤2 (marked by red line) deemed acceptable damage.



**Figure 2.** Scorch from AHDB 9897 at 1 week after application (L) and 6 weeks after application (R)





**Figure 3**. Scorch (L) and bleach (R) at 1 week after application from product AHDB 9840 **Phytotoxicity – weeds** 

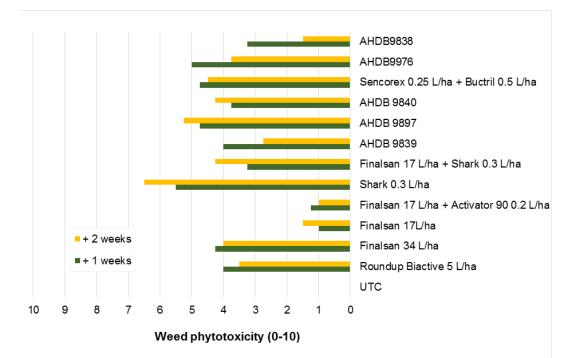
The phytotoxic effects on weeds was also recorded at one and two weeks after the first treatment application (presented in **Table 2** and **Figure 4**).

All treatments caused significant damage at one week after application to the weeds present when compared to the untreated control, with the exception of Finalsan at 17 L/ha and Finalsan 17 L/ha + Activator 90 0.2 L/ha. Shark 0.3 L/ha and AHDB 9976 caused the highest initial damage to the weeds after one week, with the former increasing weed damage at two weeks after treatment. The damage caused by AHDB 9897 also increased at the second assessment. Damage was mainly exhibited as severe scorch to the weeds, and in the case of Roundup Biactive 5 L/ha, Sencorex 0.25 L/ha + Buctril 0.5 L/ha, AHDB 9840 and AHDB 9976 the growing point was also affected by deformation or killed.

Although products AHDB 9839 and AHDB 9838 caused a moderate initial scorch to foliage, the weeds rapidly recovered a week later.

**Table 2.** Mean weed phytotoxicity scores at one and two weeks after the first inter-row treatment application in asparagus. The second Finalsan treatments had not been applied by the time of these assessments

	Mean weed damage scores	
Treatment	+ 1 weeks	+ 2 weeks
	9 August	16 August
UTC	0.00	0.00
Roundup Biactive 5 L/ha	4.00*	3.50*
Finalsan 34 L/ha	4.25*	4.00*
Finalsan 17 L/ha	1.00	1.50
Finalsan 17 L/ha +	1.25	1.00
Activator 90 0.2 L/ha		
Shark 0.3 L/ha	5.50*	6.50*
Finalsan 17 L/ha +	3.25*	4.25*
Shark 0.3 L/ha		
AHDB 9839	4.00*	2.75
AHDB 9897	4.75*	5.25*
AHDB 9840	3.75*	4.25*
Sencorex 0.25 L/ha +	4.75*	4.50*
Buctril 0.5 L/ha		
AHDB9976	5.00*	3.75*
AHDB9838	3.25*	1.50
p-value	<0.001	0.003
d.f.	12	12
L.S.D.	2.278	2.892



**Figure 4.** Mean phytotoxicity to weeds in trial (0-10) at one and two weeks after inter-row treatment application.

## Efficacy

#### Weed control – percentage killed

The percentage of weeds killed by the treatments was recorded two weeks after the treatments were applied (**Table 3**). Seven of the treatments applied significantly reduced the weed population after two weeks when compared to the untreated control. Shark 0.3 L/ha and AHDB 9897 were most effective at reducing the weed population, killing 78.8 % and 67.5 % of weeds respectively. Roundup Biactive 5 L/ha, Finalsan at 34 L/ha rate, Finalsan 17 L/ha + Shark 0.3 L/ha, AHDB 9840 and Sencorex 0.25 L/ha + Buctril 0.5 L/ha also killed a significant percentage of the weeds compared to the control at this initial assessment.

Table 3. Mean percentage of weeds killed at two weeks after inter-row treatment application.

Treatment	Mean percentage weeds killed (%)	
Treatment	+ 2 weeks (16 August)	
UTC	0.00	
Roundup Biactive 5 L/ha	45.0*	
Finalsan 34 L/ha	40.0*	
Finalsan 17 L/ha	15.0	
Finalsan 17 L/ha + Activator 90 0.2 L/ha	5.0	
Shark 0.3 L/ha	78.8*	
Finalsan 17 L/ha + Shark 0.3 L/ha	50.0*	
AHDB 9839	27.5	
AHDB 9897	67.5*	
AHDB 9840	43.8*	
Sencorex 0.25 L/ha + Buctril 0.5 L/ha	48.8*	
AHDB9976	37.5	
AHDB9838	17.5	
p-value	0.002	
d.f.	12	
L.S.D.	34.40	

#### Weed control – mean percentage weed cover

The results for the mean percentage weed cover per treatment are presented in **Table 4** and **Figure 5**. The percent reduction in weed cover compared to the untreated control was calculated from these figures (using Abbott's formula), and results for each treatment are listed in **Table 5**. The percentage cover of the most common weed species at the final assessment six weeks after treatment are presented in **Table 6**.

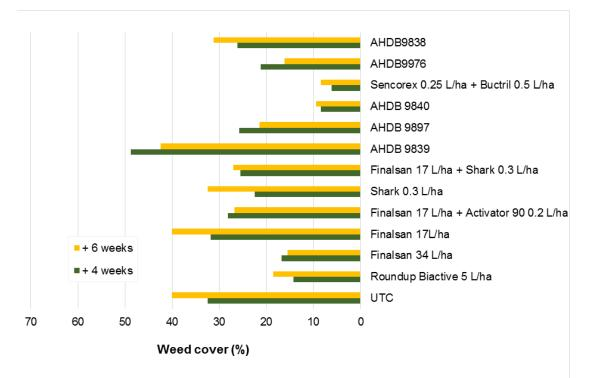
In the trial area, the most common weed species present in all plots were sowthistle, groundsel, fat hen and creeping thistle.

At four weeks after application only AHDB 9840 and the Sencorex 0.25 L/ha + Buctril 0.5 L/ha tank mix had significantly lower weed cover compared to the untreated plots. At six weeks after treatment these two treatments plus Roundup Biactive 5 L/ha and AHDB 9976 had all significantly reduced the weed burden lower than in the untreated control by at least 46.25%. The additional application of Finalsan at 34 L/ha also led to a significant reduction in weed levels at the end of the trial, reducing weed cover by 61.25%

The best performing treatments – AHDB 9840 and Sencorex 0.25 L/ha + Buctril 0.5 L/ha reduced weed cover by 76.25 and 78.75 % respectively.

	Mean percentage weed cover (%)		
Treatment	+ 4 weeks	+ 6 weeks	
	30 August	13 September	
UTC	32.5	40.0	
Roundup Biactive 5 L/ha	14.3	18.5*	
Finalsan 34 L/ha	16.8	15.5*	
Finalsan 17 L/ha	31.8	40.0	
Finalsan 17 L/ha +	28.2	26.8	
Activator 90 0.2 L/ha			
Shark 0.3 L/ha	22.5	32.5	
Finalsan 17 L/ha +	25.5	27.0	
Shark 0.3 L/ha			
AHDB 9839	48.8	42.5	
AHDB 9897	25.8	21.5*	
AHDB 9840	8.5*	9.5*	
Sencorex 0.25 L/ha +	6.2*	8.5*	
Buctril 0.5 L/ha			
AHDB9976	21.2	16.2*	
AHDB9838	26.2	31.2	
p-value	0.040	0.001	
d.f.	12	12	
L.S.D.	19.47	15.96	

**Table 4.** Mean percentage weed cover at four and six weeks after inter-row treatment application.



**Figure 5.** Mean percentage weed cover at four and six weeks after inter-row treatment application in asparagus.

	Weed cover reduction (%)	
Treatment	+ 4 weeks	+ 6 weeks
	30 August	13 September
Roundup Biactive 5 L/ha	56.15	53.75
Finalsan 34 L/ha	48.46	61.25
Finalsan 17 L/ha	2.31	0.00
Finalsan 17 L/ha +		
Activator 90 0.2 L/ha	13.08	33.13
Shark 0.3 L/ha	30.77	18.75
Finalsan 17 L/ha +		
Shark 0.3 L/ha	21.54	32.50
AHDB 9839	-50.00	-6.25
AHDB 9897	20.77	46.25
AHDB 9840	73.85	76.25
Sencorex 0.25 L/ha +		
Buctril 0.5 L/ha	80.77	78.75
AHDB9976	34.62	59.38
AHDB9838	19.23	21.88

**Table 5.** Percentage reduction in weed cover compared to the untreated control at four and six weeks after inter-row treatment application (calculated using Abbotts formula).

When the weeds present at six weeks after application were assessed at a species level, there were significant differences in all of the commonly occurring species except for creeping thistle. Finalsan applied twice at 34 L/ha performed well against groundsel, fat hen and sowthistle along with AHDB 9897, AHDB 9840, Sencorex + Buctril and AHDB9976.

	Mean pe	Mean percentage cover (%) at final as		ssessment
Treatment	Fat hen	Groundsel	Sowthistle	Creeping Thistle
UTC	7.0	6.3	10.0	14.9
Roundup Biactive 5 L/ha	4.8	4.5	5.3	2.8
Finalsan 34 L/ha	3.3*	2.3*	2.4*	2.4
Finalsan 17 L/ha	2.8*	2.5*	8.8	18.3
Finalsan 17 L/ha +				
Activator 90 0.2 L/ha	3.0*	3.5	4.5*	15.5
Shark 0.3 L/ha	5.8	5.8	8.3	7.0
Finalsan 17 L/ha +				
Shark 0.3 L/ha	3.0*	3.0	2.3*	13.8
AHDB 9839	4.3	4.0	9.5	18.3
AHDB 9897	2.3*	1.8*	3.8*	13.5
AHDB 9840	1.8*	2.8*	2.3*	2.8
Sencorex 0.25 L/ha +				
Buctril 0.5 L/ha	1.0*	1.0*	2.8*	3.5
AHDB9976	3.0*	2.0*	3.3*	8.0
AHDB9838	5.0	5.5	12.0	6.5
p-value	0.012	0.020	<0.001	0.208
d.f.	12	12	12	12
L.S.D.	2.96	2.94	4.56	13.12

**Table 6.** Percentage weed cover of the most common weed species (fat hen, groundsel, sowthistle and creeping thistle) at the final assessment six weeks after the initial inter-row treatment application.

\* significantly different to untreated control.

# Discussion

The majority of the treatments tested appeared to be crop safe, with the exception of AHDB 9897. This product caused substantial scorch and scarring to the fern stems which remained at the end of the trial assessment period in September, and although the effects were transitory and vigour was unaffected in this trial, the damage could leave the stems open to infection by disease. The highest rate of the product was used and it would be useful to investigate if a lower rate of use would give similar efficacy with lower damage.

At the two week assessment after treatment application, Shark 0.3 L/ha, AHDB 9897, Roundup Biactive 5 L/ha, Finalsan at 34 L/ha, Finalsan 17 L/ha + Shark 0.3 L/ha, AHDB 9840 and Sencorex 0.25 L/ha in a tank mix with Buctril 0.5 L/ha had all killed a significant percentage of the weeds in the plots compared to the untreated control. Shark and AHDB 9897 were the most effective treatments at this point, however, by the end of the trial (six weeks after application) the level of weeds had built back up in the Shark plots and it was no longer maintaining a significant weed reduction.

By the four week assessment no phytotoxic effects were noted in any of the treatments, with the exception of AHDB 9897. By the conclusion of the trial, six weeks after the first treatment application, five of the treatments offered a statistically significant reduction in percentage weed cover compared to the untreated control, with no concerning crop damage symptoms. These were Finalsan 34 L/ha, AHDB 9840, AHDB 9976, Sencorex 0.25 L/ha in a tank mix with Buctril 0.5 L/ha, and the commercial standard Roundup Biactive 5 L/ha. All reducing weed present by at least 53% compared to the untreated control.

Finalsan 34 L/ha when applied twice, AHDB 9840, AHDB 9976 and Sencorex 0.5 L/ha in a tank mix with Buctril 0.5 L/ha all performed well throughout the duration of the trial. All these treatments performed better than the current standard, although not giving significantly greater control.

Sencorex 0.25 L/ha + Buctril 0.5 L/ha and Finalsan 34 L/ha are already authorised for use in asparagus and reduced weed levels by 78% and 61% respectively and could be integrated into current weed control progammes to improve efficacy. AHDB 9840 and AHDB 9976 are not currently approved on asparagus, and these reduced weed levels by 76% and 59% respectively, and therefore EAMUs for these products would be useful to improve weed control. In addition, AHDB 9976 would bring greater suppression of field bindweed which is a key gap in weed control for asparagus growers, and AHDB 9840 would bring greater control of creeping thistle, fumitory and composite weeds.

# Conclusions

- Finalsan 34 L/ha (when applied twice), and Sencorex 0.25 L/ha + Buctril 0.5 L/ha currently have authorisation for asparagus and could be included immediately in weed control programmes to improve efficacy.
- AHDB 9840 and AHDB 9976 are promising products for weed control in asparagus. They were shown in this trial to be safe and effective as inter-row herbicide treatments.
  - EAMU authorisations for inter-row use by growers would help improve weed control in asparagus crops.

# Acknowledgements

AHDB for funding the work, and the crop protection companies for their financial contributions and provision of samples for the trials. Thanks too to John and Lizzie Colegrave, who provided the site and crop for the trials, and also Claire Donkin and Phil Langley for technical input to the trials.

# Appendix

a. Crop diary - events related to growing crop

Сгор	Cultivar	Planting date	Row width (m)
Asparagus	Guelph Millennium	2008	0.85

#### **Previous cropping**

Year	Сгор
2008 -2019	Asparagus

#### Active ingredients(s)/fertiliser(s) applied to trial area

Date	Product	Rate (kg/ha)
N/K	N/K	N/K
N/K	N/K	N/K

#### Pesticides applied to trial area

Date	Product	Rate (L/ha)
N/K	N/K	N/K

b. Trial diary

Date	Event
02/08/2019	Application A spray
09/08/2019	Assessment, one week after treatment (phyto).
16/08/2019	Assessment, two weeks after treatment (phyto/weeds).
23/08/2019	Application B spray
30/08/2019	Assessment, four weeks after treatment (phyto/weeds).
13/09/2019	Assessment, six weeks after treatment (phyto/weeds).

#### c. Climatological data during study period

Date	Min. temp. (°C)	Max. temp. (°C)	Precip. (mm)
02/08/2019	23.5	14.5	0.00
03/08/2019	23.9	13.0	0.00
04/08/2019	24.6	13.0	0.00
05/08/2019	22.7	14.8	1.52
06/08/2019	21.8	12.9	3.81
07/08/2019	21.0	13.8	0.00
08/08/2019	24.0	10.6	3.05
09/08/2019	21.9	15.5	16.51

Date	Min. temp.	Max. temp.	Precip. (mm)	
	(°C)	(°C)		
10/08/2019	19.7	14.7	1.02	
11/08/2019	20.9	12.7	7.87	
12/08/2019	18.3	11.2	0.25	
13/08/2019	20.0	9.9	0.00	
14/08/2019	16.9	12.0	12.95	
15/08/2019	20.2	12.8	0.00	
16/08/2019	20.2	13.8	0.00	
17/08/2019	19.7	11.8	0.00	
18/08/2019	19.9	11.5	1.27	
19/08/2019	19.1	8.3	0.00	
20/08/2019	21.6	11.3	0.00	
21/08/2019	21.4	11.5	0.00	
22/08/2019	24.9	12.1	0.00	
23/08/2019	28.4	9.6	0.00	
24/08/2019	30.9	12.7	0.00	
25/08/2019	30.0	12.6	0.00	
26/08/2019	29.6	14.5	1.02	
27/08/2019	21.6	12.4	8.64	
28/08/2019	20.2	8.6	0.25	
29/08/2019	22.7	12.7	0.00	
30/08/2019	19.7	11.0	1.27	
31/08/2019	17.9	10.2	0.00	
01/09/2019	19.5	6.8	0.00	
02/09/2019	20.8	11.3	0.00	
03/09/2019	18.2	12.5	3.56	
04/09/2019	16.1	10.2	0.00	
05/09/2019	17.7	9.2	0.00	
06/09/2019	16.3	6.8	0.00	
07/09/2019	16.5	2.7	0.00	
08/09/2019	14.7	8.9	0.00	
09/09/2019	17.2	7.1	0.00	
10/09/2019	22.8	12.1	1.02	
11/09/2019	22.9	11.4	0.00	
12/09/2019	18.7	8.6	0.00	
13/09/2019	22.3	4.4	0.00	

# d. Trial design

1						
TREATMENT	DIS	DIS	DIS	DIS	DIS	DIS
BLOCK	DISCARD	DISCARD	DISCARD	DISCARD	DISCARD	DISCARD
PLOT		-				
TREATMENT	DIS	10	3	7	1	DIS
BLOCK	DISCARD	4	4	4	4	DISCARD
PLOT	0	411	412	413	414	0
TREATMENT	Dia	2	13	4	9	Dia
BLOCK	DISCARD	4	4	4	4	DISCARD
PLOT	0	407	408	409	410	U
TREATMENT	Dia	5	8	14	6	Di
BLOCK	DISCARD	4	4	4	4	DISCARD
PLOT	D	403	404	405	406	Ū
TREATMENT	Þ	9	3	12	11	₽
BLOCK	DISCARD	3	3	4	4	DISCARD
PLOT	Ð	313	314	401	402	Ū
TREATMENT	⊵	6	11	1	4	₽
BLOCK	DISCARD	3	3	3	3	DISCARD
PLOT	õ	309	310	311	312	õ
TREATMENT	D	10	5	7	12	D
BLOCK	DISCARD	3	3	3	3	DISCARD
PLOT	å	305	306	307	308	å
TREATMENT	D	8	2	13	14	
BLOCK	DISCARD	3	3	3	3	DISCARD
PLOT	RD	301	302	303	304	RD
TREATMENT	_	7	9	10	8	_
BLOCK	DISCARD	2	2	2	2	DISCARD
PLOT	RD	211	212	213	214	RD
TREATMENT	_	14	13	11	1	_
BLOCK	DISCARD	2	2	2	2	DISCARD
	RD	207				RD
PLOT			208	<u>209</u> 12	210	
TREATMENT	DISC/	2	5		3	DISC/
BLOCK	CARD	2	2	2	2	SCARD
PLOT		203	204	205	206	
TREATMENT	DISCARD	12	7	4	6	DISCARD
BLOCK	ARD	1	1	2	2	ARD
PLOT		113	114	201	202	
TREATMENT	DISCARD	3	10	1	4	DISCARD
BLOCK	ARD	1	1	1	1	ARD
PLOT		109	110	111	112	
TREATMENT	DISC	6	8	5	14	DISC
BLOCK	DISCARD	1	1	1	1	DISCARD
PLOT		105	106	107	108	
TREATMENT	DISCARD	13	11	2	9	DISC
BLOCK		1	1	1	1	DISCARD
PLOT		101	102	103	104	

e. ORETO certificate should be pasted in at end.



Certificate of

**Official Recognition of Efficacy Testing Facilities** or Organisations in the United Kingdom

> This certifies that **RSK ADAS Ltd**

complies with the minimum standards laid down in Regulation (EC) 1107/2009 for efficacy testing.

The above Facility/Organisation has been officially recognised as being competent to carry out efficacy trials/tests in the United Kingdom in the following categories:

#### Agriculture/Horticulture Stored Crops **Biologicals and Semiochemicals**

Date of issue: 1 June 2018 Effective date: Expiry date:

18 March 2018 17 March 2023

Signature Renard 11

Certification Number ORETO 409



HSE Chemicals Regulation Division

